

SEPT

OCT

AUG

JULY

NOV

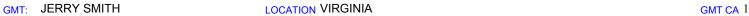
DEC

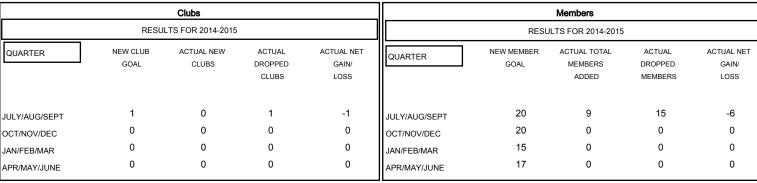
JAN

MONTHLY MEMBERSHIP PROGRESS REPORT

District 24 E

Results as of: 7/31/2014





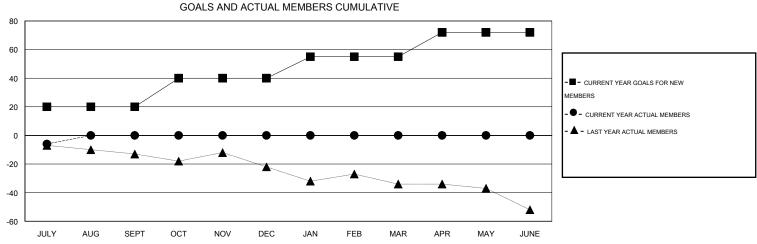
FEB

MAR

APR

MAY

JUNE



DROPPED CLUBS: 1 DROPPED MEMBERS		6 CLUBS OF 36 ADDED 1 OR MORE NEW MEMBERS	GENDER DISTRIBU MALE FEMALE	0TION 674 (76.77%) 204 (23.23%)	
DECEASED CLUB CANCELLED OTHER TOTAL	0 0 15	CLICK HERE FOR HEALTH ASSESSMENT DATA	FAMILY UNIT MEMBERS HEAD OF HOUSEHOLD NON-HEAD OF HOUSEHOL	D	125 62 63